

Ref: 1W11

Location: Courtroom, First Floor Type Existing: Double window, Single glazed metal framed crittall window. Proposed Works:

Rake out all defective putties and replace in linseed oil putty, burn off all paintwork and spot prime corroded areas using zinc rich paint. Thoroughly clean down all paintwork to windows, overhaul and replace and re-grease Paint windows with 2no. coats. all working mechanisms. Existing opaque and Colour: White - TBC textured glass to be removed and replaced with new clear float glass. Window and subframe to be prepared, with painted finish. Repair Code: Code: 3

Glazing: *Single clear float glass to match existing windows Subframe/ surround: To all granite mullions and window surrounds, strip back all paintwork. Plaster window reveals to be stripped of paint and repainted with breathable

paint.

Ironmongery: to be refurbished and/ or replaced where required. External M60/120 Internal M60/120 Spec Reference: L10/310 Comments: - Corrosion apparent throughout, There is significant

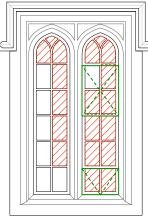
paint peel to the plaster window reveals. - Black Out Roller Blind required to fit within existing slot in window reveal



Ref: 1W14 Location: Courtroom, First Floor Type Existing: Double window Single glazed metal framed period crittall window. Proposed Works: Rake out all defective putties and replace in linseed oil putty, burn off all paintwork and spot prime corroded areas using zinc rich paint. Thoroughly clean down all paintwork to windows, overhaul and replace and re-grease all working mechanisms. Existing damaged, opaque and textured glass to be removed and replaced with new clear float glass. Window and subframe to be prepared, with painted finish. Repair Code: Code: 3

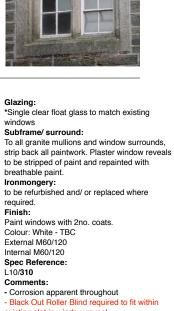
Glazing: *Single clear float glass to match existing windows Subframe/ surround: To all granite mullions and window surrounds, strip back all paintwork. Plaster window reveals to be stripped of paint and repainted with breathable paint. Ironmongery: to be refurbished and/ or replaced where reauired. Finish: Paint windows with 2no. coats. Colour: White - TBC External M60/120 Internal M60/120 Spec Reference: L10/310 Comments: - Corrosion apparent throughout

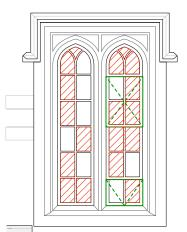
- Black Out Roller Blind required to fit within existing slot in window reveal



Ref: 1W12

Location: Courtroom, First Floo Type Existing: Double window. Single glazed metal framed crittall window





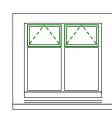
Ref: 1W13 Location: Courtroom, First Floor

Type Existing: Double window. Single glazed metal framed crittall window. Proposed Works: Rake out all defective putties and replace in linseed oil putty, burn off all paintwork and spot prime corroded areas using zinc rich paint. Thoroughly clean down all paintwork to windows, overhaul and replace and re-grease all working mechanisms. Existing damaged, opague and textured glass to be removed and replaced with new clear float glass. Window and subframe to be prepared with painted finish Repair Code: Code: 3

Glazing: *Single clear float glass to match existing windows Subframe/ surround: To all granite mullions and window surrounds, strip back all paintwork. Plaster window reveals to be stripped of paint and repainted with breathable paint. Ironmongery: to be refurbished and/ or replaced where required. Finish: Paint windows with 2no coats Colour: White - TBC External M60/120

Internal M60/120 Spec Reference: L10/**310** Comments: - Corrosion apparent throughout

- Black Out Roller Blind required to fit within existing slot in window reveal



Ref: GW07 Location: Magistrates Building, Ground Floor

Type Existing: Single glazed modern metal framed crittall window.

Proposed Works: emove window to allow opening to enlarged. Lintel to be reset higher. Existing external metal bars to be removed



Ref: GW08

Location: Courtroom, Ground Floor Type Existing: Single glazed modern metal framed crittall window. Proposed Works: Rake out all defective putties and replace in linseed oil putty, burn off all paintwork and spot prime corroded areas using zinc rich paint. Thoroughly clean down all paintwork to windows, overhaul and replace and re-grease all working mechanisms. Window and subframe to be prepared, with painted finish. Existing external metal bars to be removed carefully, any damaged surrounds to be made good. Repair Code: Code: 2



Glazing: Not required Subframe/ surround: To all granite mullions and window surrounds, strip back all paintwork. Ironmongery: to be refurbished and/ or replaced where required. Finish: Paint windows with 2no. coats. Colour: White - TBC External M60/120 Internal M60/120 Spec Reference: L10/**310** Comments:

Existing Stippled glass. Rendered and granite window surrounds. 2no. outlet pipes penetrating window surround to be removed

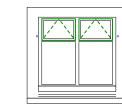
general	key
all drawings are copyright do not scale drawing report all discrepancies to project administrator all dimensions to be checked on site	

Stage 4 - Tender

* NOTE: If window beads do not allow for the installation of standard float glass then 'Horticultural Glass' to be used.

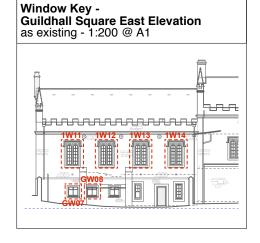
Proposed Works: Rake out all defective putties and replace in linseed oil putty, burn off all paintwork and spot prime corroded areas using zinc rich paint. Thoroughly clean down all paintwork to windows, overhaul and replace and re-grease all working mechanisms. Existing damaged, opague and textured glass to be removed and replaced with new clear float glass. Window and subframe to be prepared, with painted finish. Repair Code: Code: 3

existing slot in window reveal



T1: 31.01.19 - NBS Notation Updated

Ref:	Legend		
	window repair codes		
1.	Good - sound and operational - prepare surfaces and redecorate.		
2.	Intact - ease and free-up moving parts, address surface defects (or corrosion), adjust, redecorate.		
3.	Moderate - Requires repair, adjustment, refurbishment prior to redecoration.		
4.	Poor - significant repairs, alterations or new components needed to make		
5.	operational. Adjust, redecorate. Beyond ecomonic repair - remove. Prepare opening for replacement unit.		



project title: Tavistock Guildhall and Police Station	date: October 2018	scale: 1:25@ A1 1:50 @ A3	drawn: cm		
drawing title: External Window Repair Schedule 5 - East Elevation	job no: 1041	drawing no: C-359	^{rev:} T1		
gillespie yunnie architects					
Lower Tweed Mill Shinners Bridge Dartington Devon TQ9 6JB t 01803 860010 f 01803 864929 e info@gyarchitect					